## **Reference Specifications**

No: 01100214

## LS100 Incremental Linear Scale

Ver. 6.0 Page 1/7

#### 1. LS100 Incremental Linear Encoder

#### 1.1 Introduction

LS100 is a linear encoder assembly composed of a photoelectric reflective encoder and a linear grating scale. The LED light of the read head is reflected back to the light receiving point on the grating scale to detect different modules on the grating scale, and outputs A and B phase signals of complete sine and cosine waves. The division multiple can be set arbitrarily through the interpolator to achieve high resolution. The division multiple of A and B phases can reach up to 6400 times.

#### 1.2 Feature:

- Encoder overall size is 26.8mm x 9.2mm, total thickness 3.2mm (excluding the grating scale), which realizes a miniaturized ultrathin component;
- The installation size is 6.6mm x 13mm, fixed with 4 M1.2 x 3mm bolts;
- · Adopt non-contact photoelectric reflection principle;
- Resolution 40μm~0.0125μm,
- The electrical interface uses differential RS422;
- Effective stroke max 150mm.

#### 1.3 Application range:

Micro linear motors, micro-stroke high-precision linear motion control mechanisms, etc.

#### 1.4 Connection:

- · With FPC socket, can also directly solder the leads
- · Directly solder the leads on the PCB board (without socket)

## 1.5 Weight:

About 15g

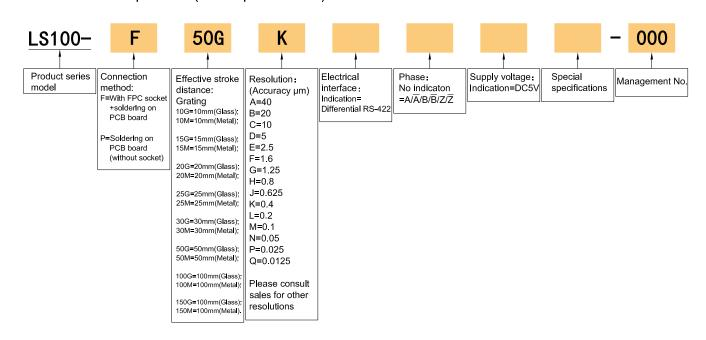
# Side A (read head facing down)



Side B (read head facing up)

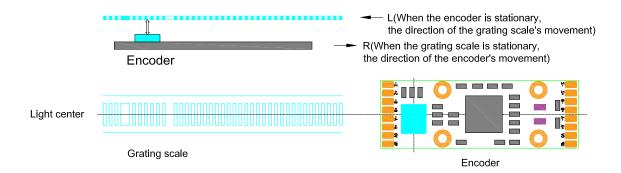


# 2. Selection Guide Model composition (select parameters)

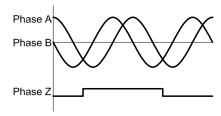


## 3. Principles

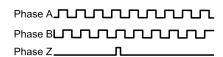
## 3.1 Structural principle



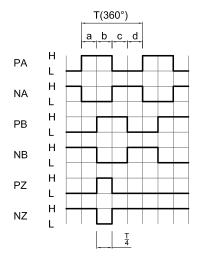
3.2 A.B sine and cosine waves and Z index signals output from the encoder read head



3. 3 A.B.Z signals output from interpolator



3.4 Output waveform(differential RS422)



When the encoder is stationary and the grating scale is moving to the left or the grating scale is stationary and the encoder is moving to the right, the A phase is  $\frac{1}{4}$  phase ahead of the B phase.

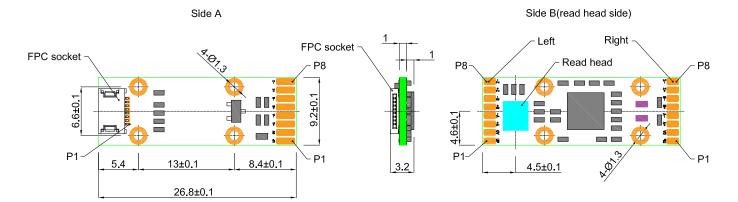
## LS100 Incremental Linear Scale

Ver. 6.0 Page 3/7

## 4. Basic Dimensions

4.1 Encoder dimensions

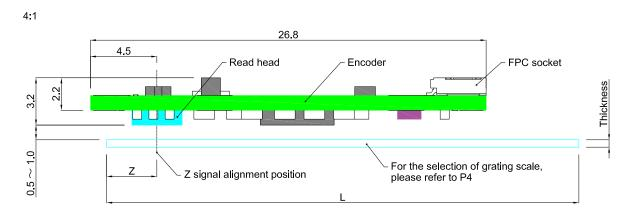
2:1

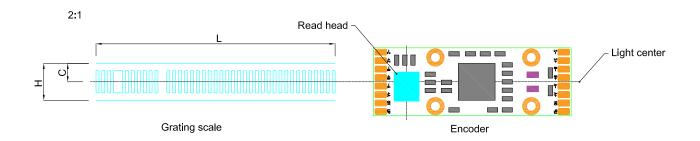


- The A and B sides of the encoder can be signal output welding points.
- The output signal definitions of P1-P8 pads and socket are:

P1=UP; P2=0V; P3=+A; P4=-A; P5=+B; P6=-B; P7=+Z; P8=-Z.

#### 4.2 Relative position of encoder and grating scale





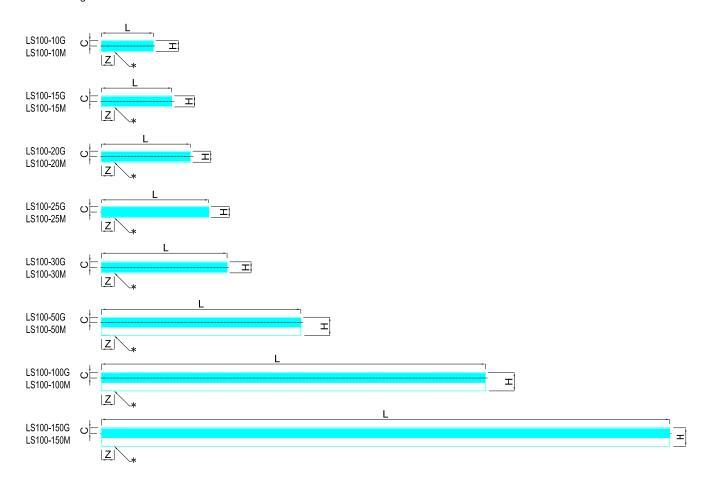
Unit: mm

## LS100 Incremental Linear Scale

## Ver. 6.0 Page 4/7



#### 4.3 Grating scale size



Model	Order No.	Effective stroke (mm)	Material	Thickness (mm)	L (mm)	Z (mm)	H (mm)	Light center C(mm)
LS100-10G	2600792	10	Glass	0.5±0.05	14±0.05	3.4	3;0.01 0.05	1.5-0.01
LS100-10M	2800954		Stainless steel	0.2±0.05				
LS100-15G	2600790	15	Glass	0.5±0.05	19±0.05	3.4	3:0.01 0.05	1.5-0.01
LS100-15M	2800956	13	Stainless steel	0.2±0.05				
LS100-20G	2600788	20	Glass	0.5±0.05	24±0.05	3.4	3 <u>-</u> 0.01	1.5-0.01
LS100-20M	2800958	20	Stainless steel	0.2±0.05				
LS100-25G	2600798	25	Glass	0.5±0.05	29±0.05	3.4	3 <u>-</u> 0.01	1.5-0.01
LS100-25M	2800968		Stainless steel	0,2±0,05				
LS100-30G	2600782B	- 30	Glass	0.5±0.05	34±0.05	3.4	3 <sub>-0.05</sub>	1.5-0.01
LS100-30M	2800960	30	Stainless steel	0.2±0.05				
LS100-50G	2600796	- 50	Glass	1.0±0.05	54±0.05	3.4	5 <sub>-0.05</sub>	1.5-0.01
LS100-50M	2800962	50	Stainless steel	0.2±0.05				
LS100-100G	2600794	100	Glass	1.0±0.05	104±0.05	3.4	5-0.01 5-0.05	1.5-0.01
LS100-100M	2800964		Stainless steel	0.2±0.05				
LS100-150G	2600822	150	Glass	1.0±0.05	154±0,05	3.4	5-0.01 -0.05	1.5-0.01
LS100-150M	2800974		Stainless steel	0.2±0.05				

<sup>\*.</sup>Read head alignment position, Z phase mode center position can be changed according to customer requirements, stroke length can also be customized (up to 150mm).

No: 01100214

# LS100 Incremental Linear Scale

Ver. 6.0 Page 5/7



## 5. Basic Specifications

## 5.1 Resolution

Item	Brief description	
Method	Photoelectric reflective type	
Division number setting range	80µm (2~6400 times)	
Resolution	40μm~0.0125μm	

## 5.2 Electrical parameters

Item			Output type (differential RS422) parameters	
Supply voltage		age	DC5V±5%	
Current consumption		sumption	80mA Max	
Allowable ripple		pple	≤3%rms	
Maximum speed		peed	9.6m/s(2 times)~0.12m/s(6400 times)	
	Output current	Input	Z120mA	
Output - capacity		Output	= \$\pmex_20mA	
	Output voltage	"H"	≥2.5V	
		"L"	≤0.5V	
	Load voltage		_	
F	Raise and fall time		Less than 1us(wire length: 2m)	
Output signal		al	Refer to P2 3.4	

## 5.3 Mechanical dimensions

ltem	Parameters
Overall and installation dimensions	Refer to P3 4.1
Mechanical effective stroke	Refer to P1 2.0 (Refer to P4 4.3 for selecting stroke grating scale)
Weight	About 15g

## 5.4 Environmental parameters

ltem	Parameters
Using temperature range	-20~80°C, below 90%RH
Storage temperature range	-20~80°C , below 90%RH

## LS100 Incremental Linear Scale

## Ver. 6.0 Page 6/7

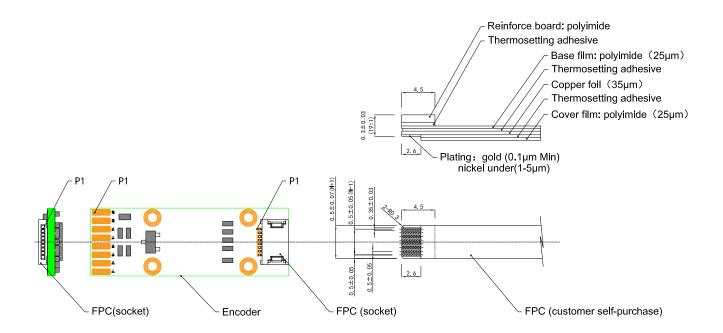


6.1 Wiring table

Pin No.	Signal	Explanation	Recommended to use twisted pair
1	UP	Power supply positive	-mr
2	0V	Power supply negative	
3	+A	Phase A positive signal output	7111
4	-A	Phase A negative signal output	
5	+B	Phase B positive signal output	-mr
6	-В	Phase B negative signal output	
7	+Z	Phase Z positive signal output	7111
8	-Z	Phase Z negative signal output	

• Pad position definition refer to P3 4.1

## 6.2 FPC socket & FPC(purchased by customer)



Unit: mm

## No: 01100214

## LS100 Incremental Linear Scale

Ver. 6.0 Page 7/7



## 7.1 About the bonding of the grating scale

For the bonding of the grating scale, due to the different expansion coefficients of the materials, if a harder adhesive is used, the adhesive material is easy to fall off when the temperature changes greatly.

The thermal expansion and contraction of the adhesive material will affect the high-precision positioning of the grating scale. Therefore, a softer silicone numerical adhesive is recommended: quick-acting adhesive (Super-X8008 black).

#### 7.2 General matters

- For the contents recorded in this manual, some product improvements will be updated without notice.
- For the contents of this manual, if you find any errors, please contact our company directly.



Tel: 86-21-54613487